# Clap Clap

7

Two little hands go clap, clap, clap.
Two little feet go tap, tap, tap.
One little head goes side to side,
Two little eyes open wide.



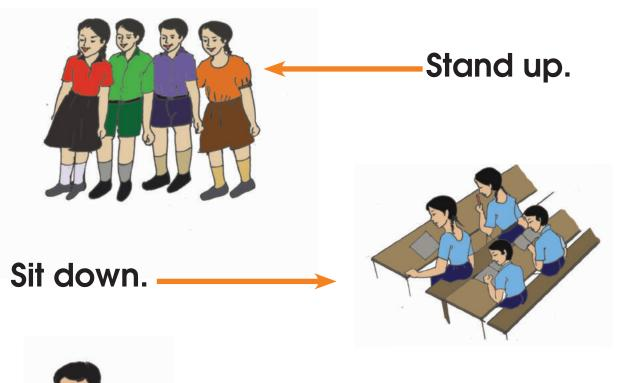
### Listen and repeat.

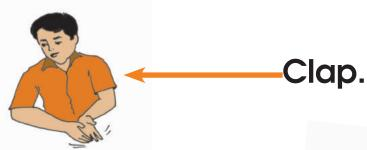
gap head side tap bed hide cap red ride

शिक्षण संकेत

■ शिक्षक, कविता को हाव भाव के साथ पढ़कर सुनाएँ तथा बच्चों से दुहरवाएँ। Listen and repeat में दिए गए शब्दों को कक्षा में बोलें तथा बच्चों से दुहरवाएँ।

### Look and say.





Join your hands.





Keep quiet.

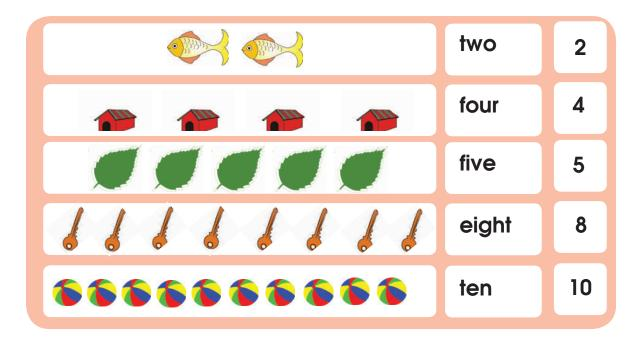
#### शिक्षण संकेत

**→** 

• शिक्षक ऊपर दिए गये निर्देशों को बोले व स्वयं करके बताएँ व बच्चों से वैसा ही करने कों कहें। यह गतिविधि कक्षा में प्रतिदिन कराने की कोशिश करें। जब कक्षा आरम्भ हो रही हो तब दो मिनट दें और समाप्त भी इन्हीं निर्देशों के बाद करने का प्रयास करें।

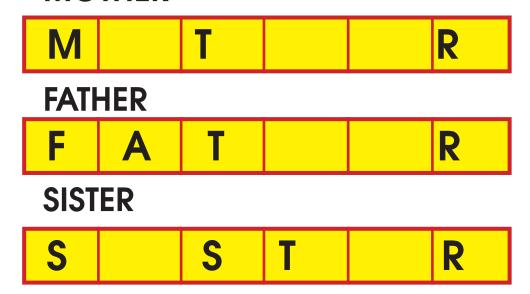
### **Revision Exercise-II**

### Count and say.



Fill in the missing letters in the box and complete the following words.

### **MOTHER**



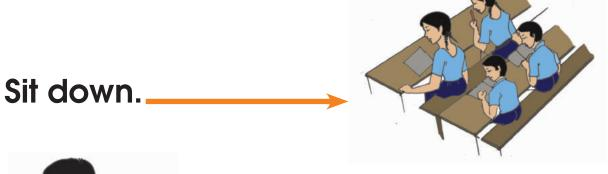
### **BROTHER**

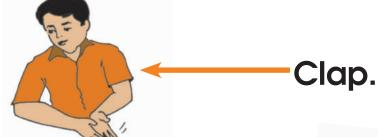


## **GRANDMOTHER**



Look and say.





Join your hands.—

### Practice Test Paper – II

#### Part A - Oral

- Q.1 Recite any poem from your textbook.
- Q.2 Read aloud any five letters asked by your teacher.

P Z Q h A r W u e n F 0 S g q m b d B

Q.3 Look at the pictures and tell their names in English. (any five)

















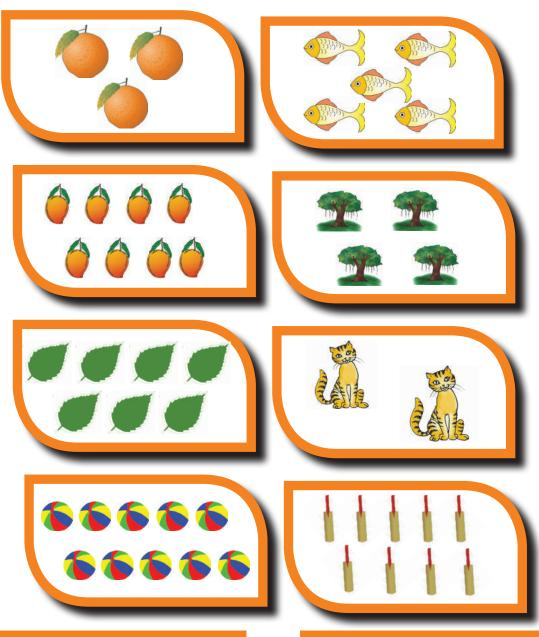
### Q.4 Listen and do.

Sit down. Clap your hands.

Stand up. Join your hands.

Show me your head.

### Q.5 Count and say. (any five)



### Q.6 Look and say.



Mother



Sister



**Father** 



Grandmother



Brother

Part B - Written

Fill in the missing letters.

A \_ \_ D E F\_ \_ \_ J\_ L M

Q.2 Match these.









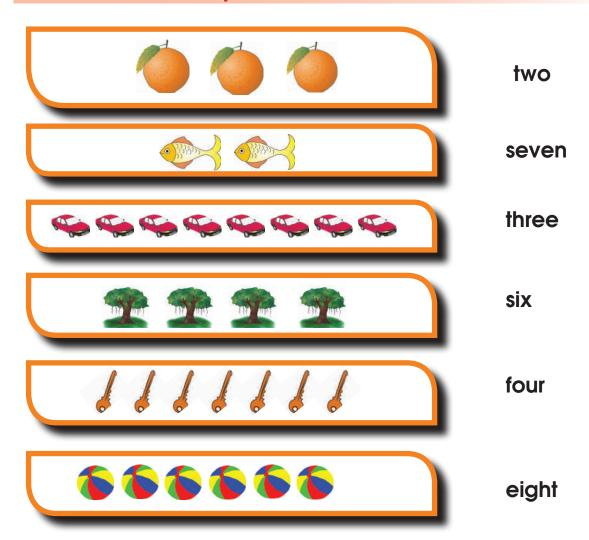








### Q.3 Match these pictures with their number.



### Q.3 Match these pictures with the letters.

